



#### Dear Parents, Greetings!

☆ ☆

☆

☆

☆

☆

Holidays are special breaks from our everyday schedules, and we all eagerly await them. Finally, the much-awaited summer vacations are here! The hot, windy days of May and June make us all excited for this long break, a time to relax and have fun.

**♦ ♦ ♦ ♦ ♦ ♦** 

**☆☆☆☆** 

**♦ ♦ ♦ ♦ ♦ ♦** 

It's a great time for you to cherish the little joys of your child. It's important to limit screen time and supervise the channels your child watches. Provide valuable guidance and spend quality time with them. Make these holidays memorable by creating a nurturing and stimulating environment at home that is full of fun, excitement, and learning. Here are a few suggestions for parents:

- Engage in meaningful conversations every day.
- Read a variety of storybooks.
- Assign small household responsibilities to help them become independent.
- Teach them the importance of moral values in their lives.
- Participate in various indoor games with them.
- While it's crucial to take breaks and have fun, it's equally important to keep learning. Find a balance between work and play, and let your child grow along the way.
- The objective of holiday homework is to empower our students to work independently and enhance their academic abilities. Please take note:
- Prepare a systematic timetable and follow it religiously from the very first day.
- Allow them to complete their homework on their own under your guidance.
- Remember to capture the fun moments while engaging in the given activities and paste the corresponding pictures in your album!
- Encourage them to choose two new words from their daily conversation.

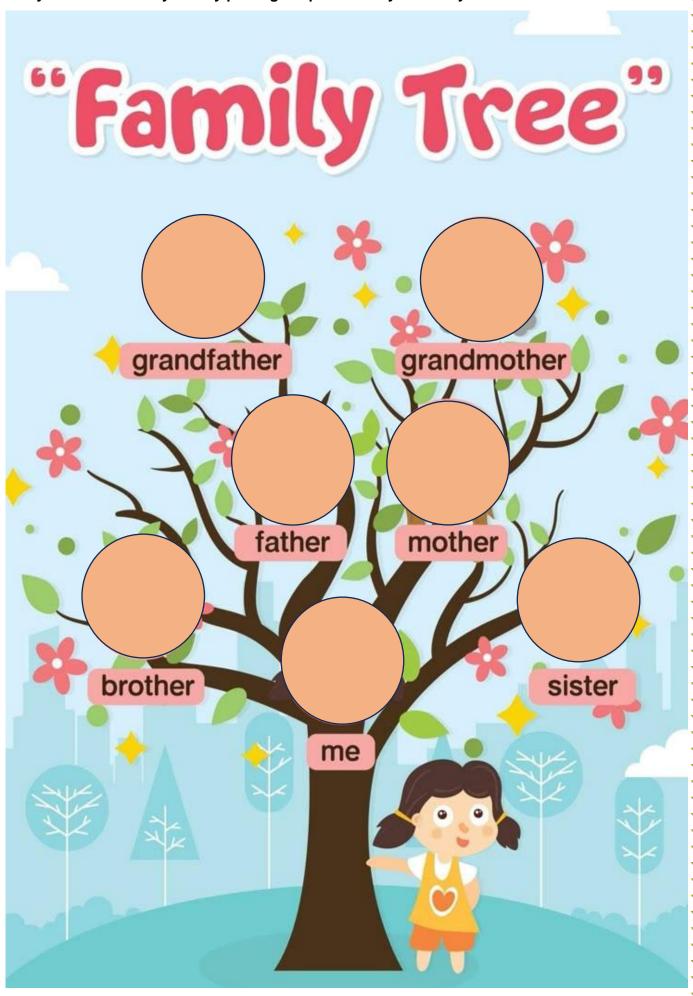
#### **ENGLISH CONVERSATION**

Encourage your child to use these sentences regularly, such as upon waking up, during meals, before bedtime, and when interacting with family and friends. Remind them to speak politely and clearly, utilizing these phrases to express their needs, seek permission, offer apologies when required, express gratitude, and greet others courteously.

- Good morning, Mummy! Good morning, Daddy!
- Can I go out and play, please?
- Are we going to visit someone today?
- Will some guests come to our house today?
- Can I please call my friend?
- I'm sorry for making a mess.
- Thank you for helping me.
- Excuse me, may I speak?
- Thank you for sharing with me.
- Goodbye, see you later

Activity 1: Create a family tree by pasting the pictures of your family members.

**\$\$**\$

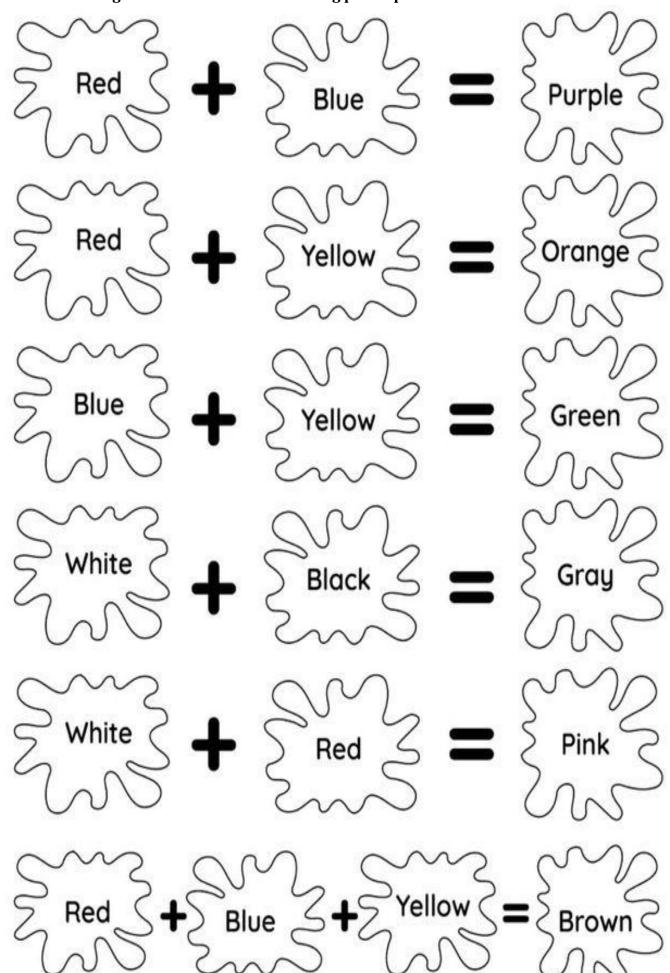


### **Subject - Mathematics**

\*\*\*\*\*\*\*\*\*\*

**Q2:** Colour mixing - Colour each of the following paint spots.

\*\*\*\*\*\*\*



## Q3: Write the counting 1 to 10.

☆ ☆

☆ ☆

\*

☆

**☆☆☆☆☆** 

☆

☆

 $\frac{4}{4}$ 

☆ ☆

☆

2	2		
3	3		
_	1-1		
5	5		
	6		
	7		
	8		
9	9		
10	10		

\*\*\*\*\*\*\*\*\*

~~~~~~~~

~~~~~~~

☆


**☆☆☆☆☆☆** 

☆☆

Subject - English

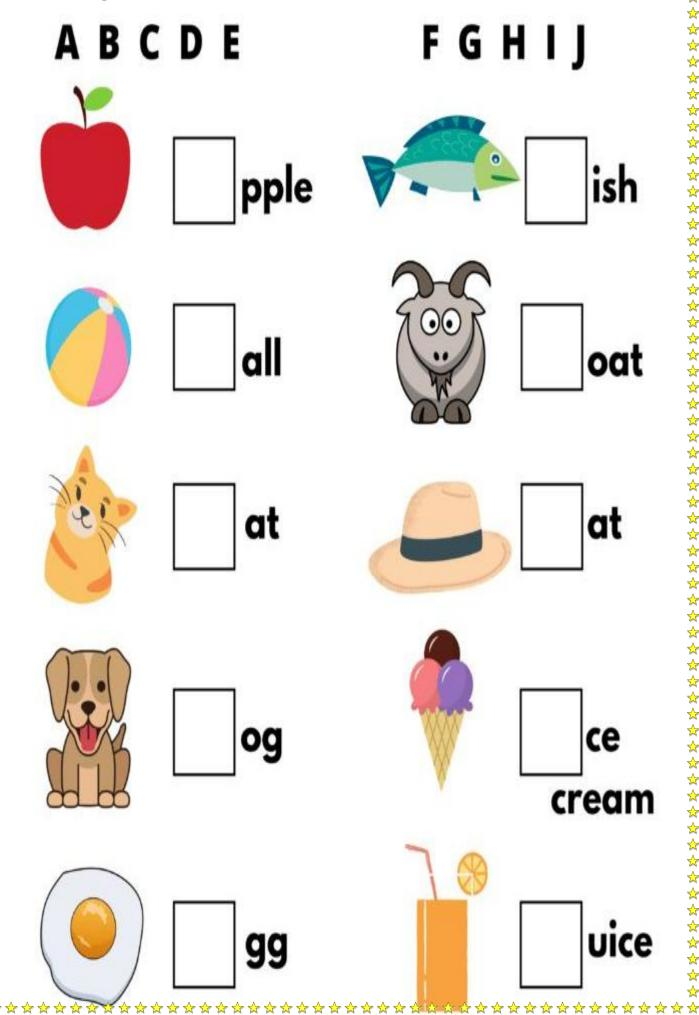
\*\*\*\*\*\*\*\*\*\*

☆



Q5: Look at the pictures and write the first letter.

☆



\*\*\*\*\*\*\*\*\*

# **Subject-Hindi**

\$

 $\stackrel{\wedge}{\Rightarrow}$ 

☆

🔀 प्रश्न ६: स्वर पहचान कर अलग स्वर पर गोला लगाएं।

 $\stackrel{\wedge}{\swarrow}$ 

☆ ☆

\$

☆ ☆

| आ | आ | इ | इ | इ |
|---|---|---|---|---|
| इ | इ | ई | ई | ई |
| ई | ई | ऊ | ई | ई |
| उ | आ | उ | उ | उ |
| ऊ | ऊ | अ | ऊ | ऊ |
| अ | अ | अ | ऊ | अ |


# TRAFFIC RULES


Red light, Red light
what do you say?
I say stop, stop right
away.
Yellowl light, Yellow
light
what do you mean?
I mean wait, wait
till the light turns
green.
Green light, Green
light
what do you say?
I say go, go right
away.



हरे-भरे ये पेड़ बड़े, हरदम रहते ये खड़े, बारिश में ये खूब नहाते, डाली-डाली फूल खिलाते | तेज़ धूप से हमें बचाते, हम छाया में इनकी सुसताते, मीठे फल ये हमें खिलाते हैं, परोपकार का पाठ सिखाते |







Enjoy your summer holidays

and

don't forget to complete your homework.

See you Soon

\*\*\*\*\*\*\*\*

Thank You

